

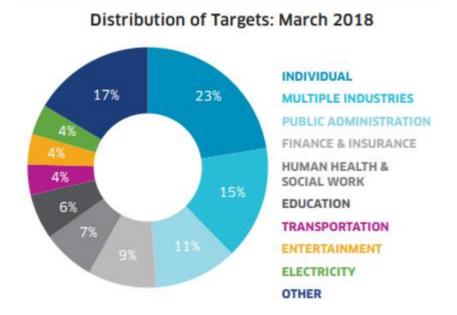
ISE Cyber Security UCITS Index (HUR)

Why Cybersecurity is important

- Data breaches have become almost commonplace in the last few years
- Cybersecurity focuses on protecting computers, networks, programs, and data from unauthorized and/or unintended access
- Companies across the globe are growing more aware of the potential threat, which is leading to a greater allocation of resources towards companies that help mitigate such risks
- In addition to companies, governments around the world have been increasing their cybersecurity spending
- Global cybersecurity spending is expected to exceed \$1 trillion over 2017-2021 period (2004: \$3.5 billion; 2017: >\$120 billion)

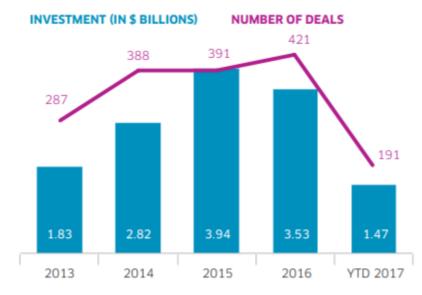


Growth drivers of cybersecurity



- Growing number of targeted attacks is one of the primary drivers of cybersecurity.
- Individuals, public administration, and finance are most targeted by cyberattacks.
 Malware and account hijacking were the most used modes of cyberattacks

Cybersecurity Venture Deals (through 5/17/17)

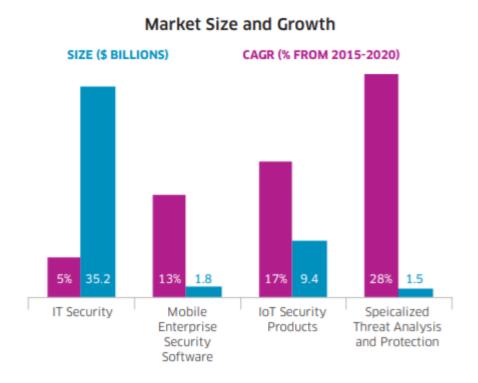


- The number of cybersecurity venture deals also highlights the growth in this space.
- The chart above shows that venture capital firms have invested about \$13.6 billion into cybersecurity companies since 2013



Industry outlook for Cybersecurity

- Industry outlook for cybersecurity is positive
- Due to the increasing number of cyberattacks, the growth expectations for cybersecurity spending are very high
- Research conducted by Morgan Stanley suggests that the cybersecurity market could grow by >4x the overall information technology spending by 2020
- The largest areas of growth within cybersecurity are mobile security, Internet of Things (IoT) security, and specialized threat analysis and protection





How to Invest in Cybersecurity

- Investors can gain access to the cybersecurity space through the L&G Cyber Security UCITS ETF (ISPY). The underlying index for the ISPY ETF is the ISE Cyber Security UCITS Index (HUR).
- The ISE Cyber Security UCITS Index is designed to track public companies that are actively involved in providing cyber security technology and services.
- A number of companies in the ISE Cyber Security UCITS Index (HUR) offer services along the lines of threat intelligence and prevention (area with highest CAGR of 28% from 2015-2020) to protect consumers, organizations, and governments from cybercrimes.



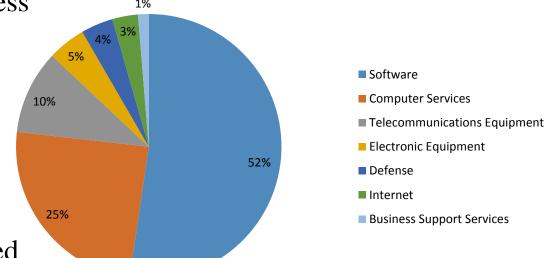
ISE Cyber Security UCITS Index Methodology

• The Index includes companies that are infrastructure and service providers (hardware/ software developers) for cybersecurity and for which cybersecurity business activities are a key driver of the business.

• Each component in the index must have a market capitalization of at least \$100 million USD and 3-month average daily dollar volume of at least \$1 million USD.

• The resulting index (HUR) offers technology-focused exposure to investors, specifically in the Software and Computer Services sub-sectors.

ISE Cyber Security UCITS Index ICB Subsector Classification



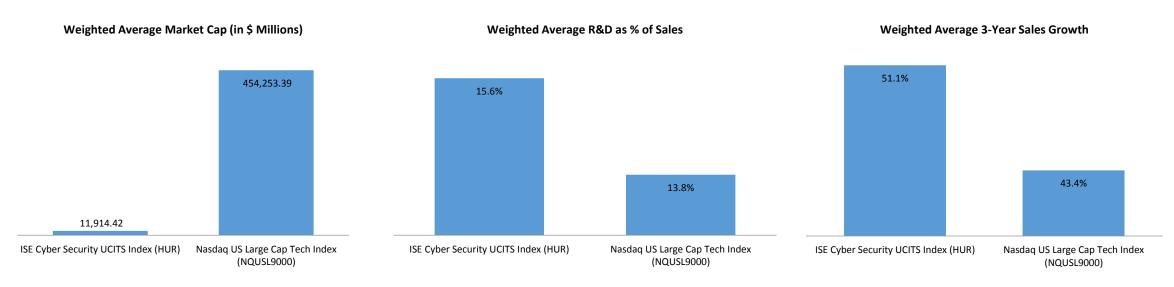


Fundamentals of the HUR components

Components of the ISE Cyber Security UCITS Index are up-and-coming companies poised to capture the strong projected growth in the cybersecurity industry.

Compared to Nasdaq US Large Cap Technology Index, components in HUR

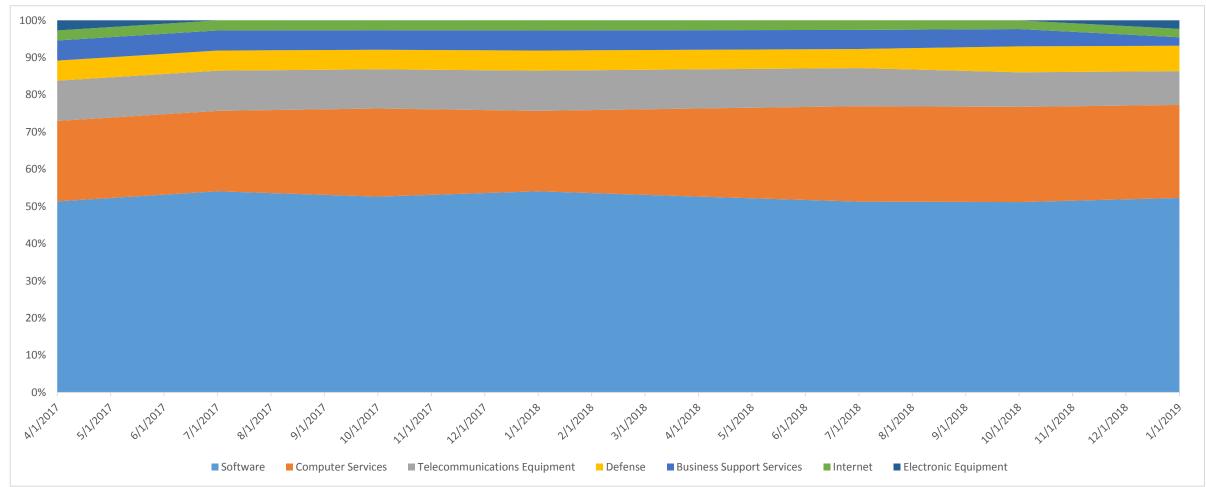
- are relatively smaller
- spent a higher percentage of their revenue on research and development to remain competitive
- had higher 3-year sales growth





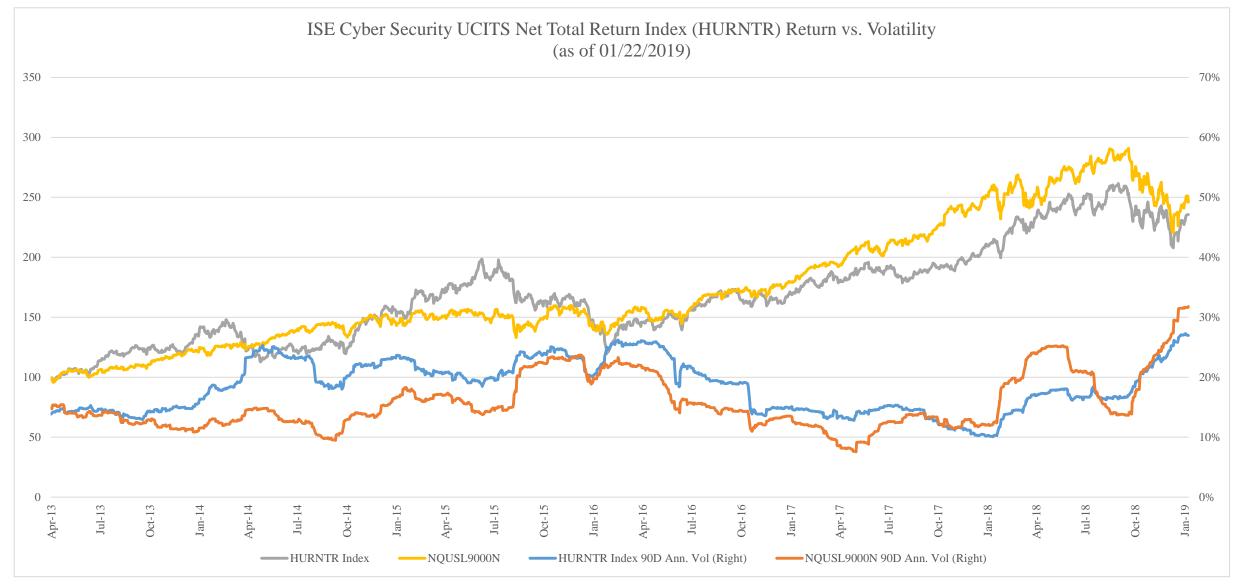
Distribution of holdings by Industry

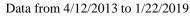
HUR offers technology focused exposure to investors, specifically in the Software and Computer Services sub-sectors





Index Performance







Index Key Metrics

Return (Calendar Year)

Volatility (Calendar Year)

Year	HURNTR Index	NQUSL9000N	Year	HURNTR Index	NQUSL9000N
2013	38.24%	26.23%	2013	14.29%	12.90%
2014	21.68%	20.48%	2014	22.44%	13.80%
2015	3.55%	3.18%	2015	21.45%	18.81%
2016	-0.71%	13.28%	2016	20.77%	16.79%
2017	24.19%	37.80%	2017	12.84%	11.54%
2018	10.08%	-1.20%	2018	20.81%	24.19%
2019*	6.78%	3.91%	2019*	23.12%	32.28%



Disclaimer

Nasdaq® is a registered trademark of Nasdaq, Inc. The information contained above is provided for informational and educational purposes only, and nothing contained herein should be construed as investment advice, either on behalf of a particular security or an overall investment strategy. Neither Nasdaq, Inc. nor any of its affiliates makes any recommendation to buy or sell any security or any representation about the financial condition of any company. Statements regarding Nasdaq-listed companies or Nasdaq proprietary indexes are not guarantees of future performance. Actual results may differ materially from those expressed or implied. Past performance is not indicative of future results. Investors should undertake their own due diligence and carefully evaluate companies before investing.

ADVICE FROM A SECURITIES PROFESSIONAL IS STRONGLY ADVISED.

© 2019. Nasdaq, Inc. All Rights Reserved.

